



Forward-looking statements

In order to utilise the 'Safe Harbor' provisions of the United States Private Securities Litigation Reform Act of 1995, Swedish Orphan Biovitrum AB (publ) (Sobi®) is providing the following cautionary statement: This presentation contains forward-looking statements with respect to the financial condition, results of operations and businesses of Sobi. By their nature, forwardlooking statements and forecasts involve risk and uncertainty because they relate to events and depend on circumstances that will occur in the future. There are a number of factors that could cause actual results and developments to differ materially from that expressed or implied by these forward-looking statements. These factors include, among other things, the loss or expiration of patents, marketing exclusivity or trade marks; exchange rate fluctuations; the risk that R&D will not yield new products that achieve commercial success; the impact of competition, price controls and price reductions; taxation risks; the risk of substantial product liability claims; the impact of any failure by third parties to supply materials or services; the risk of delay to new product launches; the difficulties of obtaining and maintaining governmental approvals for products; the risk of failure to observe ongoing regulatory oversight; the risk that new products do not perform as we expect; and the risk of environmental liabilities.



Agenda and presenters

Overview and business	Guido Oelkers, Chief Executive Officer
Financials	Henrik Stenqvist, Chief Financial Officer
Pipeline	Anders Ullman, Head of R&D, Chief Medical Officer
·	
Summary and Q&A	All

3



Overview: continued solid performance

- Revenue up 10%, and 21% at actual exchange rates, with continued phasing of Doptelet® sales to China
- Launch medicines¹ up 96%
- Strong commercial execution
- Continued investment for growth; Selling and R&D/Medical
- Efficiency programmes concluded; limited quarterly impact
- EBITA margin adjusted 25%
- Pipeline progressed with first efanesoctocog alfa phase 3 presentation
- Significant pipeline news flow to continue in 2022 and 2023
- Agreement to license loncastuximab tesirine in haematology
- 2022 outlook solid

Strategy on track:

Continued solid performance in 2022 with delivery on the strategic agenda

+10% Q2 2022 +96% launch medicines **25**% adjusted **EBITA** margin

^{1.} Launch medicines include Doptelet, Aspaveli®/Empaveli™ and Gamifant®. Change at constant exchange rates.



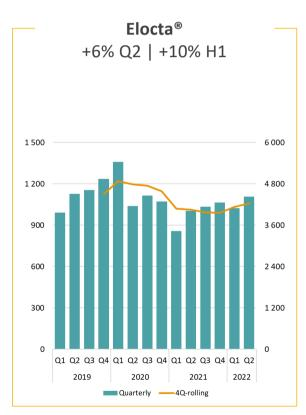
Business: double-digit growth driven by Doptelet in Haematology plus North America and Rest of world

	Q2 '22	change	ratio	H1 '22	change	ratio
	SEK M	%	%	SEK M	%	%
Haematology	2,688	16	69	5,187	20	59
– Haemophilia	2,033	1	52	3,934	3	45
Immunology	847	0	22	2,967	15	34
Specialty Care	341	-6	9	647	6	7
Total	3,876	10	100	8,801	17	100

	Q2 '22	change	ratio	H1 '22	change	ratio	
	SEK M	%	%	SEK M	%	%	
Europe	1,893	2	49	3,696	4	42	
North America	1,071	19	27	3,189	24	36	
Rest of world	536	42	14	1,207	89	14	
Other ¹	376	-1	10	709	-1	8	



Haematology: haemophilia sales grew 5%; revenue 1%¹



Sales in SEK million at actual exchange rates; change at constant

Haemophilia expected to continue stability in 2022

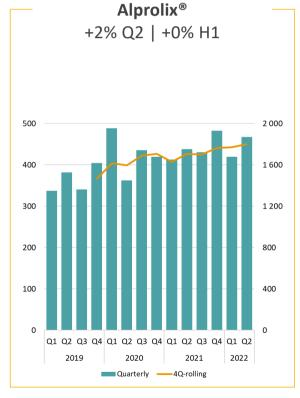
Elocta

 Growth in patients and factor consumption slightly offset by price

Alprolix

 Growth in patients slightly offset by price and stocking. Stable factor consumption

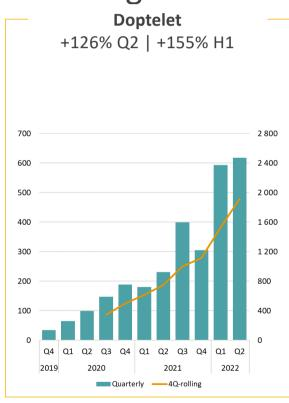




Sales in SEK million at actual exchange rates; change at constant exchange rates.



Haematology: Doptelet up 66% in Q2 excluding sales to the partner in China




- US launch progressed with increasing market share
- Europe launch continued with Germany leading in sales
- China sales strong (SEK 281 M in Q2) with continued phasing. In China, Doptelet has NRDL¹ inclusion



Sales in SEK million at actual exchange rates; change at constant exchange rates. 1.









now launching in Europe for PNH¹

Launch

underway in the UK, Germany and France

SEK 38 Min Q2 2022 sales

c. 35
patients on commercial supply

1. In the EU and the UK, Aspaveli is indicated for the treatment of adult patients with par oxysmal nocturnal haemoglobinuria (PNH) who are anaemic after treatment with a C5 inhibitor for at least three months. Sales in SEK million at actual exchange rates.



Haematology: loncastuximab tesirine augments presence

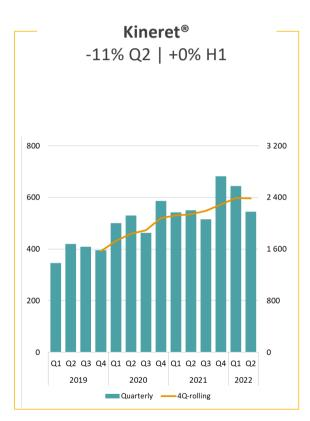
- License agreement with ADC Therapeutics SA to develop and commercialise novel antibodydrug conjugate in haematology
- Europe and most international markets
- EU orphan drug designation and regulatory review (3rd-line DLBCL¹) with anticipated decision in Q1 2023
- Attractive financial terms
- USD 55 M upfront
- USD 50 M at approval
- Royalty, regulatory and sales milestones²







Immunology: Kineret COVID-19 impact; Gamifant back up



Sales in SEK million at actual exchange rates; change at constant exchange rates.

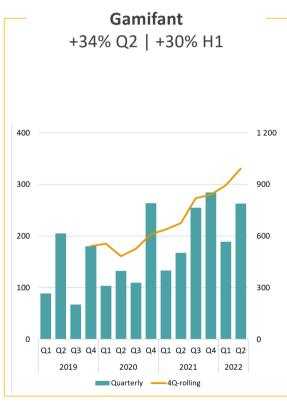
Kineret

 Lower COVID-19 sales in emerging markets slightly offset by other indications

Gamifant

 Growth in new patients supported performance

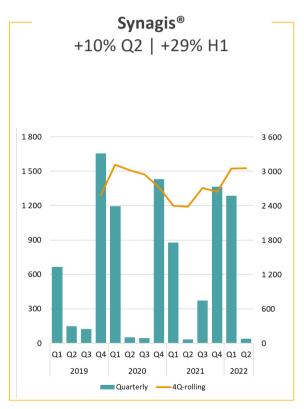




Sales in SEK million at actual exchange rates; change at constant exchange rates.



Immunology: very limited Synagis revenue



- Very limited Synagis revenue from positive gross-to-net (rebate) adjustments
- No sales benefit from an early increase in US RSV¹ infections
- Sobi continues to anticipate a 2022-2023 season that will follow a normal pattern



Sales in SEK million at actual exchange rates; change at constant exchange rates

1. Respiratory syncytial virus.

1



Agenda and presenters

Overview and business

Guido Oelkers, Chief Executive Officer

Henrik Stenqvist, Chief Financial Officer

Pipeline

Anders Ullman, Head of R&D, Chief Medical Officer

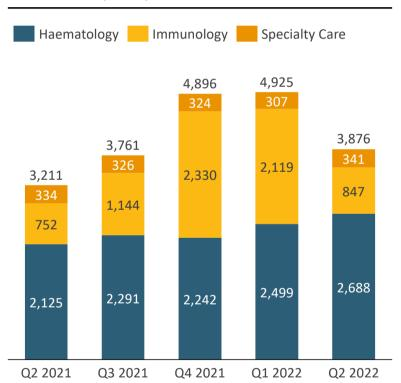
Summary and Q&A

All



Revenue, profit & loss

Total revenue (SEK M)



	Q2	Q2		Full-year
	2022	2021	Change	2021
Total revenue	3,876	3,211	21%	15,529
Gross profit	2,856	2,428	18%	12,045
Gross margin ¹	74%	76%		78%
EBITA ¹	944	922	2%	5,575
EBITA adjusted ^{1,2}	958	922	4%	5,575
EBITA margin ¹	24%	29%		36%
EBITA margin adjusted ^{1,2}	25%	29%		36%
Profit	258	268	-4%	2,679
Earnings per share (EPS), before dilution, SEK ¹	0.87	0.91	-4%	9.08
EPS, before dilution, SEK adjusted ^{1,2}	0.91	0.91	0%	9.08
Operating cashflow	343	1,393	-75%	5,470
Net debt (+)/net cash (-)	9,082	11,206		9,500

 $^{{\}bf 1.}\ Alternative\ Performance\ Measures\ (APMs); see the\ quarterly\ report\ for\ further\ information.$

^{2.} Items affecting comparability in Q2 2022, see page 3 in report for further information.




2022 outlook

Revenue

Anticipated to grow by a mid to high single-digit percentage at CER¹, now potentially towards the higher end of the range

EBITA margin adjusted²

Anticipated to be at a low 30s percentage of revenue, now including the cost effects of the agreement to license the new orphan medicine loncastuximab tesirine in haematology



1. Constant exchange rates 2. Excluding items affecting comparability.



Agenda and presenters

Overview and business	Guido Oelkers, Chief Executive Officer
Financials	Henrik Stenqvist, Chief Financial Officer
Pipeline	Anders Ullman, Head of R&D, Chief Medical Officer
Summary and Q&A	All

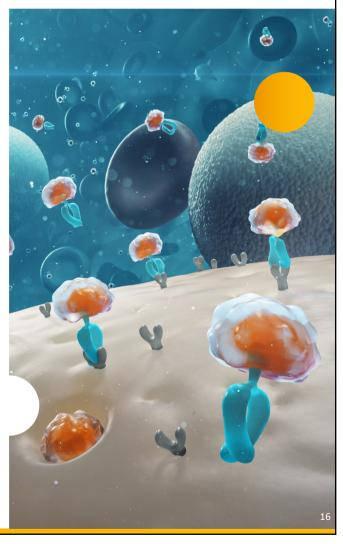


Pipeline: significant progress on key milestones

Major pipeline milestones since the previous quarterly report

Significant milestones

efanesoctocog alfa	haemophilia A	Breakthrough Therapy designation in the US (by Sanofi)
		first phase 3 study data presentation
Empaveli	PNH ¹	regulatory submission acceptance in Japan
Aspaveli/ Empaveli	IC-MPGN ² and C3G ³	VALIANT phase 3 study first patient dosed (by Apellis)
Kineret	FMF ⁴	regulatory submission in China
SEL-212	CRG ⁵	DISSOLVE II phase 3 study enrolment completion



^{1.} Paroxysmal nocturnal haemoglobinuria 2. Immune-complex membranoproliferative glomerulonephritis 3. C3 glomerulopathy 4. Familial Mediterranean fever 5. Chronic refractory gout. Status as of 18 July 2022.



Efanesoctocog alfa: key data from XTEND-1 phase 3 study

Primary endpoint met

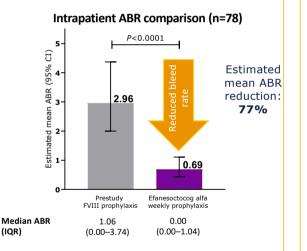
 Annualised bleeding rate (ABR) in the prophylaxis treatment arm (A)

	Arm A (n=133)
ABR, median (IQR¹)	0.00 (0.00 – 1.04)
ABR, mean model-based (95% Cl²)	0.71 (0.52 – 0.97)

 Efanesoctocog alfa provided effective bleed protection

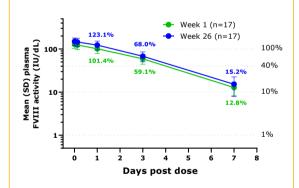
Key secondary endpoint met

• Bleed control vs. prior FVIII³ SOC⁴



Pharmacokinetics

 Mean FVIII levels remained in the normal to near-normal range (>40 IU/dL) for ~4 days post dose, and at 15 IU/dL at Day 7



Other efficacy endpoints met: clinically meaningful improvements in physical health, pain, and joint health Treatment-emergent adverse events generally consistent with a population with severe haemophilia A



Pipeline: integration of R&D and Medical and the creation of core assets teams (CATs) anticipated to improve productivity



Effective and simple organisation

Combined R&D and Medical Affairs

Efficiency
Simpler processes

Flexibility and agility

Strategic sourcing



Pipeline news flow

Anticipated major upcoming pipeline news flow

H2 2022

H1 2023

nosostosog alfa – haqi

efanesoctocog alfa – haemophilia A: regulatory submission acceptance (US)

Aspaveli/Empaveli – CAD¹: phase 3 study first patient dosed

nirsevimab – RSV prevention: regulatory submission (US) (by AstraZeneca/Sanofi)²

Kineret – COVID-19: regulatory decision, emergency use (US)

efanesoctocog alfa – haemophilia A (paediatric): XTEND-Kids phase 3 study data readout

Doptelet – CLD³: regulatory decision (JP)

Empaveli – PNH: regulatory decision (JP)

loncastuximab tesirine – DLBCL: regulatory decision (EU) (by ADC Therapeutics in the first quarter of 2023)

Gamifant – MAS⁴ in rheumatological diseases: EMERALD phase 3 study data readout

SEL-212 – CRG: phase 3 studies data readout

efanesoctocog alfa – haemophilia A: regulatory submission (EU)


H2 2023

Aspaveli/Empaveli – ALS⁵: MERIDIAN phase 2 study data readout (by Apellis in mid-2023)

Kineret – FMF: regulatory decision (CN)

Gamifant – MAS in rheumatological diseases: regulatory submission (US)

SEL-212 – CRG: regulatory submission (US)



^{1.} Cold agglutinin disease 2. Sobi has the right to AstraZeneca's full share of US losses and profits for nirsevimab. 3. Chronic liver disease 4. Macrophage activation syndrome 5. Amyotrophic lateral sclerosis. Status as of 18 July 2022.



Agenda and presenters

Overview and business	Guido Oelkers, Chief Executive Officer
Financials	Henrik Stenqvist, Chief Financial Officer
Pipeline	Anders Ullman, Head of R&D, Chief Medical Officer
Summary and Q&A	All



Summary: continued solid performance

- Revenue up 10%, and 21% at actual exchange rates, with continued phasing of Doptelet® sales to China
- Launch medicines¹ up 96%
- Strong commercial execution
- Continued investment for growth; Selling and R&D/Medical
- Efficiency programmes concluded; limited quarterly impact
- EBITA margin adjusted 25%
- Pipeline progressed with first efanesoctocog alfa phase 3 presentation
- Significant pipeline news flow to continue in 2022 and 2023
- Agreement to license loncastuximab tesirine in haematology
- 2022 outlook solid

Strategy on track:

Continued solid performance in 2022 with delivery on the strategic agenda

+10% Q2 2022 +96% launch medicines **25**% adjusted **EBITA** margin

^{1.} Launch medicines include Doptelet, Aspaveli/Empaveli and Gamifant. Change at constant exchange rates.





Appendix: Q2 2022 sustainability performance



Commitment to patients







Our R&D is ethical and focused on medical need

We expand access to treatment

We are patient centric & engage with our communities

We contribute to knowledge to enhance the practice of medicine

We focus on patient safety



Responsible behaviour









We help our people develop and keep them safe and healthy

We have zero tolerance for corruption

We source responsibly

We reduce our environmental footprint



Highlights in Q2 2022



- Increasing access through **launches** in new markets
 - Aspaveli in UK, Germany (PNH)
 - Doptelet in Spain (ITP1)
- New app, Hemocoach, supporting patients in France with personalised advice on physical activity
- Liberate Life campaign recognised in the Italian "Excellences in Scientific Information and Patient Centricity Award"
- Shared knowledge at
 - WFH² World Congress
 - 2022 EHA³ congress



 Participated in STEM⁴ training and mentoring programme "Deploy your talents" in Italy, together with 17 other Italian and international companies and nine high schools, reaching 400 students

^{1.} Immune thrombocytopenia 2. World Federation of Hemophilia 3. European Hematology Association 4. Science, technology, engineering and math.

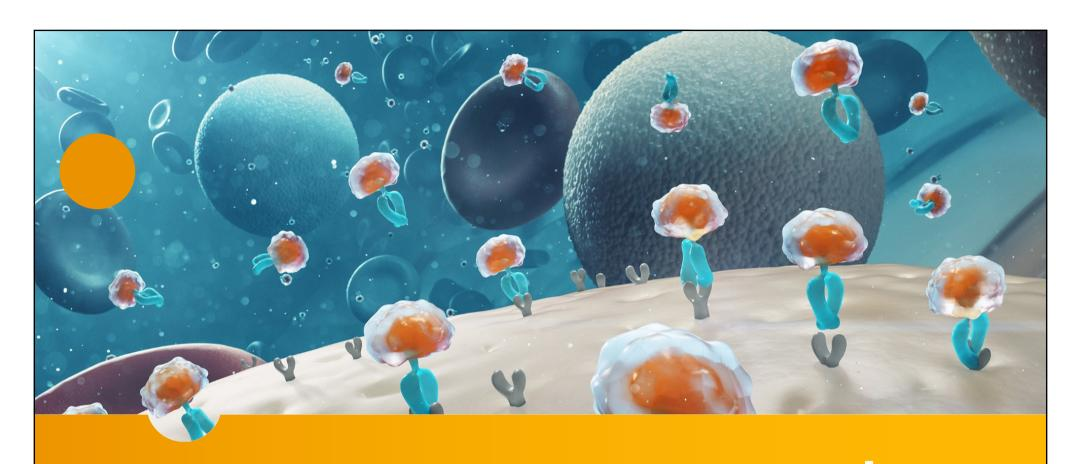


Appendix: items affecting comparability (IAC)

	Q2		Q2 2022	Q2	H1		H1 2022		Full-year
SEK M	2022	IAC	adjusted	2021	2022	IAC	adjusted	2021	2021
Total revenue	3,876	-	3,876	3,211	8,801	-	8,801	6,872	15,529
Cost of goods sold ¹	-1,020	-3	-1,017	-783	-2,536	-363	-2,173	-1,509	-3,484
Gross profit	2,856	-3	2,859	2,428	6,265	-363	6,628	5,363	12,045
Gross margin	74%		74%	76%	71%		75%	78%	78%
Selling and administrative expenses ^{2,3,4}	-1,840	39	-1,879	-1,468	-3,893	-210	-3,683	-2,900	-6,294
Research and development expenses ^{2,4}	-607	-50	-557	-484	-1,185	-102	-1,083	-954	-1,994
Operating expenses	-2,447	-11	-2,436	-1,952	-5,077	-312	-4,765	-3,854	-8,288
Other operating income/expenses	14	_	14	-9	11	_	11	-9	-24
Operating profit (EBIT)	423	-14	437	467	1,198	-675	1,873	1,500	3,733
Plus amortisation and impairment of intangible									
assets	521	_	521	455	1,035	_	1,035	905	1,841
EBITA	944	-14	958	922	2,234	-675	2,909	2,406	5,575
EBITA margin	24%		25%	29%	25%		33%	35%	36%

This is non-IFRS financial information. For an IFRS income statement, please refer to the Consolidated statement of comprehensive income.

Source: Sobi Q2 2022 report, page 3.



8 SOOI rare strength